The Effect of Hospital Image towards the Patient Satisfaction and Loyalty of Outpatients in the Hospital of PKU Muhammadiyah Gamping Yogyakarta

Anggita Primassari¹ Susanto²

1. Study Program of Hospital Management, Universitas Muhammadiyah Yogyakarta 2. Lecture of Hospital Management, Universitas Muhammadiyah Yogyakarta

Abstract

The purpose of this study was to analyze: 1) the effect of hospital image on patient satisfaction; 2) effect influence of hospital image on patient loyalty; and 3) the effect of patient satisfaction on patient loyalty in PKU Muhammadiyah Hospital Gamping Yogyakarta. This study used a descriptive survey design using cross sectional study. The population is all patients in the outpatient section of the PKU Muhammadiyah Hospital Gamping Yogyakarta. Samples were taken by purposive sampling of 100 respondents. Data collection is done using a questionnaire. The data analysis technique used is SEM (Structural Equation Modeling). The results obtained: 1) there is a positive influence on the image of the hospital to patient satisfaction; 2) there is a positive influence on the hospital's image on patient loyalty; and 3) there is a positive effect on satisfaction with outpatient loyalty at PKU Muhammadiyah Hospital Gamping Yogyakarta.

1. Introduction

The hospital is the forefront of development and public health services, however hospitals in Indonesia do not all have the same standard of service and quality. The increasing number of hospitals and the increasing demands of the community for quality and affordable health facilities, makes hospitals must always attempt to survive and meet demands in the midst of increasingly fierce competition (Trisnantoro, 2005). Hospitals that have a strong image tend to more easily meet the needs and desires that are in accordance with customer perceptions; it can also easily become the top position in the minds of customers (Nurulaini, 2010). Image influences the success of an institution such as a hospital. In the recent time, a positive image will be very helpful for a company. A good image is a company asset, because image can have an effect on perceptions of quality, value, and satisfaction (Zeithaml, 1996).

In practice and marketing theory, customer satisfaction has become a fundamental concept, and is one of the essential goals in business activities. Customer satisfaction affects a number of aspects, such as creating customer loyalty, increasing the company's reputation, reducing price elasticity, reducing transaction costs, and increasing employee efficiency and productivity (Edvardsson, et al., 2000). In addition, satisfaction is also seen as one of the best indicators to gain profits in the future (Kotler, 2003). Tse & Wilton (1988) in Tjiptono (2011) defines customer satisfaction or dissatisfaction as a response to evaluation of discrepancies perceived between initial expectations at the time of purchase and perceived product performance when after the use of the product in question.

Satisfying customers is the most effective effort against competition. Companies that can keep their customers always satisfied can hardly be defeated. Customers will become more loyal and have high loyalty so they will make repurchases, want to pay more and remain customers even though the company is experiencing difficulties. Satisfaction does not always lead to loyalty, but loyalty often begins with a sense of satisfaction first (Tjiptono, 2011). According to Kotler and Keller (2009), customer loyalty is the customer's commitment to re-subscribe or to repurchase a particular product or service continuously in the future, even though there is a situation or marketing influence that can cause behavior change. Consumer loyalty is formed from the image that exists in a product or service from a

company's brand. Loyalty is also caused by the satisfaction gained by consumers while using the product and having a relationship with the company (Herizon and Maylina, 2003).

One of the health service places in Yogyakarta is PKU Muhammadiyah Gamping hospital, which is one of the private Islamic hospitals that has a strong and different image, based on Islam as one of the consumers' appeal and the age since the establishment of this hospital based on history. In addition, it currently has many branches in Indonesia using the same image so that it is already familiar to people, especially Muslims.

Hospital of PKU Muhammadiyah Gamping Yogyakarta has a vision that is to create a primary education hospital with excellence in health, education and research services with a strong network and partnership system in 2018, and has a mission namely the mission of public or social services, education mission, research mission and development, and missionary mission. While the motto of the hospital of PKU Muhammadiyah Gamping in service is "AMANAH" which stands for: Enthusiastic, Quality, Safe, Comfortable, Accurate, and Reliable.

In relation to the above background, the problem formulation of this research is

- 1. Does the image of the hospital affect patient satisfaction in the hospital of PKU Muhammadiyah Gamping Yogyakarta?
- 2. Does the image of the hospital affect the loyalty of patients in the hospital of PKU Muhammadiyah Gamping Yogyakarta?
- 3. Does patient satisfaction affect patient loyalty in the hospital of PKU Muhammadiyah Gamping Yogyakarta?

2. Hypotheses Development

2.1. The influence of Hospital Image to patient satisfaction

Research of Anung Pramudyo in 2012 showed there is significant positive effect between the brand image and satisfaction. Satisfaction is consist of positive image from the company. The image itself has role to trade the company and influence the consumer's perception and expectation about the service and product that leads to influence the loyality. Based on the research, hypotheses is:

H1: There is a positive relationship between hospital image with outpatient satisfaction in hospital of PKU Muhammadiyah Gamping Yogyakarta

2.2. The influence of Hospital Image to patient Loyality

Research of Selvy Normasari et all in 2016 showed there is significant effect of the brand image and loyality. The image will attached to consumers thought if they think the brand is different and finally establish the loyalty.

Based on the research, hypotheses is:

H2: There is a positive relationship between hospital image with outpatient loyality in hospital of PKU Muhammadiyah Gamping Yogyakarta

2.3. The influence of satisfaction with patient loyality

Research of Chao-Chan Wu in 2011 showed that the satisfaction has positive effect with loyality of repeat purchasing. Their significant effect promote big possibilities of satisfied patient become more loyal to come to the hospital compared to the others (Kim et al, 2008).

Based on the research, hypotheses is:

H3: There is a positive relationship between satisfaction with outpatient loyality in the hospital of PKU Muhammadiyah Gamping Yogyakarta

3. Research Methodology

3.1. Research Design

This study used a survey descriptive design. This study used cross sectional studies or was only carried out one time (Sekaran, 2017).

3.2. Population and Sample

The population of this study were all patients who received an action or service in the outpatient section of the Hospital of PKU Muhammadiyah Gamping Yogyakarta polyclinic, in the period of January to December 2016 which was 80,465 people.

Sample determination for the SEM (Structural Equation Modeling) analysis used formula of the indicators number x 5 to 10 (Hair, 2006). The indicators used in this study amounted to 20, so the minimum sample for this study was 100 with a maximum sample of 200. Hair (2006) suggests that the sample size suitable for SEM was between 100-200 samples. The sampling technique used was purposive sampling.

3.3. Data collection technique

Data collection was done using a questionnaire. Validity testing was done by Confirmatory Factor Analysis (CFA).

3.4. Data analysis technique

Data analysis technique used was SEM (Structural Equation Modeling).

4. Results And Discussion

4.1. Validity and Reliability Test

Analysis of Exogenous Constructive Confirmatory Factor

The results of the exogenous construct confirmatory factor analysis are described in the following figure.

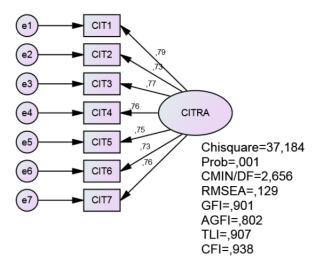


Figure 1 Test of Exogenous Constructive Confirmation Factor

Furthermore based on the factor loading, it is conducted analysis of validity for each indicator in the exogenous constructive as follow:

Table 1. Validity of Exogenous Constructions

| No. | Indicator | Factor Loading | Info |
|-----|-----------|----------------|-------|
| 1. | CIT1 | 0,786 | Valid |
| 2. | CIT2 | 0,735 | Valid |
| 3. | CIT3 | 0,772 | Valid |
| 4. | CIT4 | 0,761 | Valid |
| 5. | CIT5 | 0,754 | Valid |
| 6. | CIT6 | 0,729 | Valid |
| 7. | CIT7 | 0,761 | Valid |

Table 1 shows that all indicators in the hospital image instrument are valid, because they have a factor loading value of more than 0.5.

Analysis of Endogenous Constructions Confirmatory Factor

The results of the endogenous construct confirmatory factor analysis are described in the following figure.

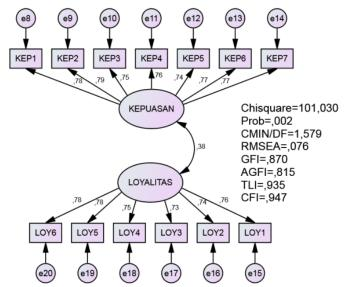


Figure 2 Test of Endogenous Constructions Confirmatory Factor

Furthermore, based on the factor loading value, validity analysis for each indicator in endogenous construct as follows:

Table 2. Validity of Endogenous Constructions

| No. | Indicator | Factor Loading | Info | | |
|------------------------|-------------------|----------------|-------|--|--|
| Patients' Satisfaction | | | | | |
| 1. | KEP1 | 0,783 | Valid | | |
| 2. | KEP2 | 0,791 | Valid | | |
| 3. | KEP3 | 0,749 | Valid | | |
| 4. | KEP4 | 0,756 | Valid | | |
| 5. | KEP5 | 0,739 | Valid | | |
| 6. | KEP6 | 0,769 | Valid | | |
| 7. | KEP7 | 0,768 | Valid | | |
| Patie | Patients' Loyalty | | | | |
| 1. | LOY1 | 0,758 | Valid | | |

| No. | Indicator | Factor Loading | Info |
|-----|-----------|----------------|-------|
| 2. | LOY2 | 0,735 | Valid |
| 3. | LOY3 | 0,734 | Valid |
| 4. | LOY4 | 0,749 | Valid |
| 5. | LOY5 | 0,776 | Valid |
| 6. | LOY6 | 0,784 | Valid |

Table 2 shows that all indicators in the instruments of patients' satisfaction, and patients' loyalty are valid, because they have a factor loading value of more than 0.5.

Reliability Test

The results of construct reliability testing and average variance extracted are described in table 3.

Table 3. Calculation Results of Construct Reliability and Average Variance Extracted

| Indicator | Load. | Load ² | Error | CR | AVE | |
|-------------|----------------|-------------------|-------|-------|-------|--|
| | Hospital Image | | | | | |
| CIT1 | 0,786 | 0,618 | 0,382 | 0,904 | 0,573 | |
| CIT2 | 0,735 | 0,540 | 0,460 | | | |
| CIT3 | 0,772 | 0,596 | 0,404 | | | |
| CIT4 | 0,761 | 0,579 | 0,421 | | | |
| CIT5 | 0,754 | 0,569 | 0,431 | | | |
| CIT6 | 0,729 | 0,531 | 0,469 | | | |
| CIT7 | 0,761 | 0,579 | 0,421 | | | |
| \sum | 5,298 | 4,012 | 2,988 | | | |
| Patients' S | atisfactior | 1 | | | | |
| KEP1 | 0,783 | 0,613 | 0,387 | 0,908 | 0,586 | |
| KEP2 | 0,791 | 0,626 | 0,374 | | | |
| KEP3 | 0,749 | 0,561 | 0,439 | | | |
| KEP4 | 0,756 | 0,572 | 0,428 | | | |
| KEP5 | 0,739 | 0,546 | 0,454 | | | |
| KEP6 | 0,769 | 0,591 | 0,409 | | | |
| KEP7 | 0,768 | 0,590 | 0,410 | | | |
| \sum | 5,355 | 4,099 | 2,901 | | | |
| Patient's L | oyalty | | | | | |
| LOY1 | 0,758 | 0,575 | 0,425 | 0,889 | 0,572 | |
| LOY2 | 0,735 | 0,540 | 0,460 | | | |
| LOY3 | 0,734 | 0,539 | 0,461 | | | |
| LOY4 | 0,749 | 0,561 | 0,439 | | | |
| LOY5 | 0,776 | 0,602 | 0,398 | | | |
| LOY6 | 0,784 | 0,615 | 0,385 | | | |
| Σ | 4,536 | 3,431 | 2,569 | _ | | |

Table 3 shows that the value of construct reliability for all variables is more than 0.7 and average variance extracted is more than 0.5. Based on this, all the instructions used are reliable.

4.2. Structural Equation Model Test (SEM)

The test results of Structural Equation Model (SEM) are described in Figure 3.

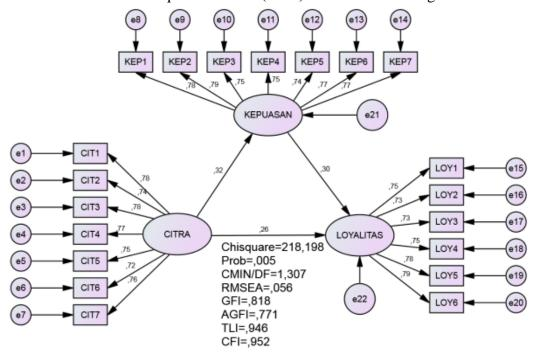


Figure 3. Full Model of Structural Equation Model (SEM)

The results of the goodness of fit from the SEM model above are as follows:

Indicator of Recommendation Model result Info Goodness-of-fit Value χ²-Chi Square 218,198 Marginal χ^2 -p 0,005 Marginal ≥ 0.05 1,307 Good CMIN/DF ≤ 2.00 **RMSEA** ≤ 0.08 0,056 Good **GFI** Marginal 0,818 ≥ 0.90 **AGFI** Bad 0,771 ≥ 0.90 Good TLI ≥ 0.90 0,946

Table 4. Full Model SEM Goodness of Fit

Table 4 shows that there are 4 good categories of goodness-of-fit indicators, namely CMIN / DF, RMSEA, TLI, and CFI, so it can be concluded that the full SEM model meets the criteria of the fit model.

 ≥ 0.90

0,952

Good

4.3. Hypothesis testing

CFI

The testing phase of this hypothesis is to test the proposed research hypothesis. Testing this hypothesis is based on the processing of research data using SEM analysis. The results of testing hypotheses can be summarized in the table as follows:

Table 5. Summary of Hypothesis Testing Results

| Ha | Hypothesis | C.R. | p |
|-----|---|-------|-------|
| Ha1 | Hospital Image → Patients' Loyalty | 2,814 | 0,005 |
| Ha2 | Hospital Image → Patients' Loyalty | 2,309 | 0,021 |
| Ha3 | Patients' Satisfaction→ Patients' Loyalty | 2,594 | 0,009 |

Based on table 5 above, the following hypothesis is tested:

First Hypothesis Testing

The first hypothesis in this study is that there is a positive influence on hospital image on the satisfaction of outpatients at Hospital of PKU Muhammadiyah Gamping Yogyakarta. Based on the results of the analysis obtained CR values of 2.814 and p of 0.005. Based on the positive CR value and more than 1.96 and p <0.05, the first hypothesis (Ha1) is accepted. The results of this study support the results of Lestari's research (2015) and Susanto (2009).

Company image is a public perception of a company or company product (Kotler and Keller, 2009). Community perception of PKU Muhammadiyah Gamping hospital services is formed in the minds of customers, because of various knowledge and information received from various sources. The equal and repetitive information from various parties, will influence the customer's assessment so that it will shape the customer perception on PKU Muhammadiyah Gamping Hospital.

A good corporate image is an asset for most companies, because image can have an impact on perceptions of value, quality and satisfaction (Zeithmal, 1996). A positive image of PKU Muhammadiyah Gamping Hospital in the customers' perception will influence it in giving an assessment of the service it receives. A positive image in the customers' perception, causing customers to rate the services they receive more positively. This is because with a positive image in the customers' perception, the customer has the confidence that the service of the PKU Muhammadiyah Hospital is good, and better than other hospitals, so that it will have a more positive response to the services it receives. This will have an impact on satisfaction.

Second Hypothesis Testing

The second hypothesis in this study is that there is a positive influence on the hospital image on the loyalty of outpatients in the Hospital of PKU Muhammadiyah Gamping Yogyakarta. Based on the results of the analysis obtained CR values of 2.309 and p of 0.021. Based on the positive CR value and more than 1.96 and p <0.05, the first hypothesis (Ha2) is accepted. The results of this study support the research results of Lestari (2015); Bastian (2014); and Pramudyo (2012). The results of this study support the theory which states that consumer loyalty is formed from the image that exists in a product or service from a company's brand (Herizon and Maylina, 2003).

Customers when performing health services at a hospital will first seek information about the hospital. This information can be obtained by customers from various sources such as advertisements, the internet, or because of references from friends or relatives. Information and knowledge about PKU Muhammadiyah Gamping Hospital influences its customers' assessment of the services they receive compared to other hospital services. Their assessment and experience in carrying out the service will encourage customers to re-service and form their loyalty to PKU Muhammadiyah Gamping Hospital.

Third Hypothesis Testing

The third hypothesis in this study is that there is a positive influence on satisfaction of outpatient loyalty at Hospital of PKU Muhammadiyah Gamping Yogyakarta. Based on the results of the analysis, the CR value is 2.594 and p is 0.009. Based on the positive CR value and more than 1.96 and p <0.05, the first hypothesis (Ha3) is accepted. The results of this study support the research results of Puteri (2015); Tu et al (2012); and Laksono (2008).

Satisfaction is formed from the patient's trust or expectations of what is received from the product or service that has been chosen (Engel et al, 1995). Customer satisfaction is one of the determinants of customer loyalty, so when a customer is satisfied with a product or service, he will make a repeat purchase. For a company, loyal customers are very important and usually competitors are difficult to win. Loyal customers can also indirectly become company advertisements, meaning that companies can benefit greatly from them because they have recommended and changed other customer purchasing patterns (Tjiptono, 2011).

A patient who is satisfied means that he gets health services that are in line with what he hopes. Satisfaction with these health services will be taken into consideration by patients in re-performing services at PKU Muhammadiyah Hospital. Satisfactory service that is received every time they make a visit will form a positive attitude towards service and form patient loyalty to the services of PKU Muhammadiyah Hospital.

5. Conclusion

There is a positive influence on the hospital image on the satisfaction of outpatients in the Hospital of PKU Muhammadiyah Gamping Yogyakarta. There is a positive influence on hospital image on the loyalty of outpatients in the Hospital of PKU Muhammadiyah Gamping Yogyakarta. There is a positive effect on satisfaction with outpatient loyalty in the Hospital of PKU Muhammadiyah Gamping Yogyakarta.

6. Suggestion

RS PKU Muhammadiyah Gamping Yogyakarta should consider marketing strategy fo establish good hospital image, for example by make an advertisement, promotion through health charity for people and collaborate with other company so that the result will improve the satisfaction and loyality of patient. Furthermore, hospital should maintain and enhance the patient service .

To the upcoming research should plan the reseach about satisfaction and consumer loyality by observe different variable than brand image. The expectation is to identify more wide variable that has influence with satisfaction and loyality of consumers.

References

- Bastian, D. A., 2014. 'Analisa Pengaruh Citra Merek (Brand Image) dan Kepercayaan Merek (Brand Trust) Terhadap Loyalitas Merek (Brand Loyalty) ADES PT. Ades Alfindo Putra Setia'. *Jurnal Manajemen Pemasaran Petra*. Vol. 2, No.1.
- Edvardsson, Bo., Johnson, M.D., Gustafsson, A., Strandvik. T. 2000. 'The Effects of Satisfaction and Loyalty on Profits and Growth: Products versus services'. *Journal Total Quality Management*. Vol. 11, no. 7, hh. 917-927.
- Engel, J. F., Blackwell, R. D., and Miniard, P. W. 1995. *Consumer Behavior*. Eight Edition. The Dryden Press.
- Hair, J.F., Anderson, R.E., Tatham, R.L. and Black, W.C. 2006. *Multivariate Data Analysis 6 th. Ed.* Prentice-Hall, Englewood cliffs, New Jersey.

- Herizon dan W. Maylina. 2003. Faktor-faktor yang Mempengaruhi Kesetiaan Terhadap Merek Pada Konsumen Pasta Gigi Pepsodent di Surabaya. Ventura, Vol. 6, No. 1, hh. 98-115.
- Kim YK, Cho CH, Ahn SK, Goh IH, Kim HJ. 2008. A Study on Medical Services Quality and Its Influence Upon Value of Care and Patient Satisfaction Focusing Upon Outpatient In a Large-Sized Hospital. Total Qual. Manag. Bus. Excel. 19(11): 1155-1171.
- Kotler, Philip. 2003. Marketing Management: Analysis, Planning, Implementation and Control, 11th Edition. Prentice Hall Inc. New Jersey
- Kotler, Philip. dan Keller, Kevin. 2009. *Manajemen Pemasaran Edisi 13 : Marketing, Management, Thirteen Edition*. Jakarta : PT Gelora Aksara Pratama
- Laksono, Ismawan Nur. 2008. Analisis Kepuasan dan Hubungannya dengan Loyalitas Pasien Rawat Inap di Rumah Sakit Dedi Jaya Kabupaten Brebes. Magister Ilmu Kesehatan Masyarakat. Universitas Diponegoro Semarang.
- Lestari, Yunita Puji. 2015. Analisis Kualitas Pelayanan dan Citra RumahSakit Terhadap Kepuasan Serta Loyalitas Pasien di RS PKU Muhammadiyah Bantul. Magister Manajemen Rumah Sakit. Universitas Muhammadiyah Yogyakarta.
- Normasari, S., Kumadji, S., Kusumawati, A. 2013. 'Pengaruh Kualitas Pelayanan Terhadap Kepuasan Pelanggan, Citra Perusahaan dan Loyalitas Pelanggan'. *Jurnal Administrasi Bisnis*. Vol. 6, no. 2.
- Nurulaini, Nunun. 2010. Analisa Brand Equity Rumah Sakit Islam Jakarta Menurut Persepsi Pelanggan Rawat Jalan di Empat Layanan Dasar pada Tahun 2010. Fakultas Kesehatan Masyarakat. Program Magister Kajian Administrasi Rumah Sakit Jakarta. Universitas Indonesia.
- Pramudyo, Anung. 2012. Pengaruh Citra Merek Terhadap Loyalitas Melalui Kepuasan Sebagai Intervening. *Jurnal Bisnis Manajemen dan Akuntasi*. AMA YPK Yogyakarta. Vol.1 No.1.
- Puteri, Sylviana Shorea. 2015. *Kajian Kepuasan dan Loyalitas Pasien di Instalasi Gawat Darurat RSUD Panembahan Senopati Bantul*. Magister Manajemen Rumah Sakit. Universitas Muhammadiyah Yogyakarta.
- Rangkuti, Freddy. 2002. The Power of Brands: teknik Mengelola Brand Equity dan Strategi Pengembangan Merek + Analisis Kasus dengan SPSS. Jakarta: PT. Gramedia Pustaka Utama.
- Sekaran, Uma. 2017. Metodelogi Penelitian untuk Bisnis, Ed. 4. Jakarta : Salemba empat
- Susanto. 2009. Pengaruh Kualitas Layanan dan Citra terhadap Kepuasan Pasien dan Kepercayaan serta Loyalitas Pasien Rawat Inap pada Rumah Sakit Umum daerah di

- Daerah Istimewa Yogyakarta. Program Magister Manajemen Rumah Sakit. Universitas Muhammadiyah Yogyakarta
- Tjiptono, F. 2011. Pemasaran Jasa. Yogyakarta: Bayumedia Publishing
- Trisnantoro, L, 2005, Aspek Strategis Manajemen Rumah Sakit Antara Misi Sosial dan Tekanan Pasar, Andi, Yogyakarta.
- Tu, Yu-Te., Wang, Chin-Mei., Chang, Hsiao-Chien. 2012. Corporate Brand Image and Customer Satisfaction on Loyalty: An Empirical Study of Starbucks Coffee in Taiwan. Chungyu Institute of Technology. Taiwan
- Wu, Chao-Chan. 2011. 'The Impact of Hospital Brand Image on Service Quality, Patient Satisfaction and Loyalty'. *African Journal of Business Management*, vol. 5 (12), pp. 4873-4882.
- Zeithmal, V.A. and Bitner, M.J., 2003, Service Marketing-Integrating Customer Focus Acros The Firm". 3rd Edition, McGraw Hill, New York.